BUDGET PROPOSAL Education & General Fund Fiscal Year 2015-16



COUNCIL OF TRUSTEES MEETING September 17, 2015

Deborah Morgan, Assistant Director of Budget Donna Bulzoni, Director of Financial Affairs Ken Long, VP for Administration & Finance

Contents

- A. Major Budget Assumptions
- B. Enrollment & Revenue Projections
- C. Expenditure Projections
- D. Educational & General Budget
- E. Total University Budget



Assumptions

	2014-15 Budget	2015-16 Proposed Budget
Tuition Rate	3.0%	3.5%
Enrollment	1.6%	0.9%
State Appropriation*	0.0%	3.0%
Salaries	4.5%	0.2%
Healthcare	4.8%	9.1%
Retirement	15.8%	11.6%
Utilities	3.6%	2.3%

^{*}Does not reflect change in allocation formula.

2015-16 Enrollment & Revenue Projections



Annualized FTE Enrollment

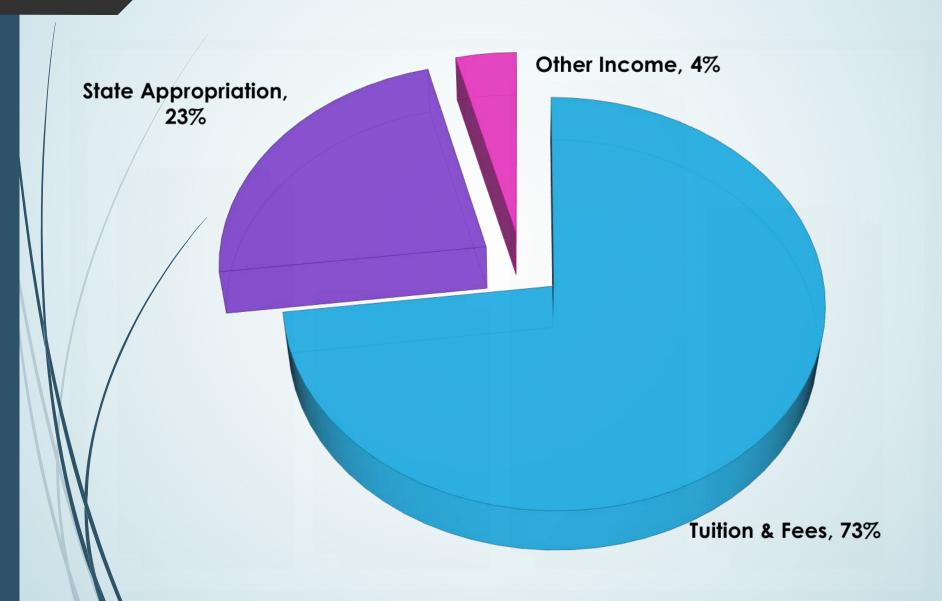
		2014-15 Actual	2015-16 Proposed Budget	Change
	In-State Undergrad Out-of-State	4,448	4,501	53
/	Undergrad	1,372	1,361	(11)
	In-State Graduate Out-of-State	357	385	28
	Graduate	151	138	(13)
	Total FTE Enrollment	6,328	6,385	57

2015-16 Revenue

	2014-15 Actual	2015-16 Proposed Budget	Change
	(in milli	ons)	
Tuition & Fees	\$71.98	\$74.72	\$2.74
Ștate			
Appropriation	22.11	23.66	1.55
Other Income	3.70	3.48	(.22)
Total Revenue	\$97.79	\$101.86	\$4.07

Note: Totals may vary due to rounding.

2015-16 Revenue



2015-16 Expenditure Projections

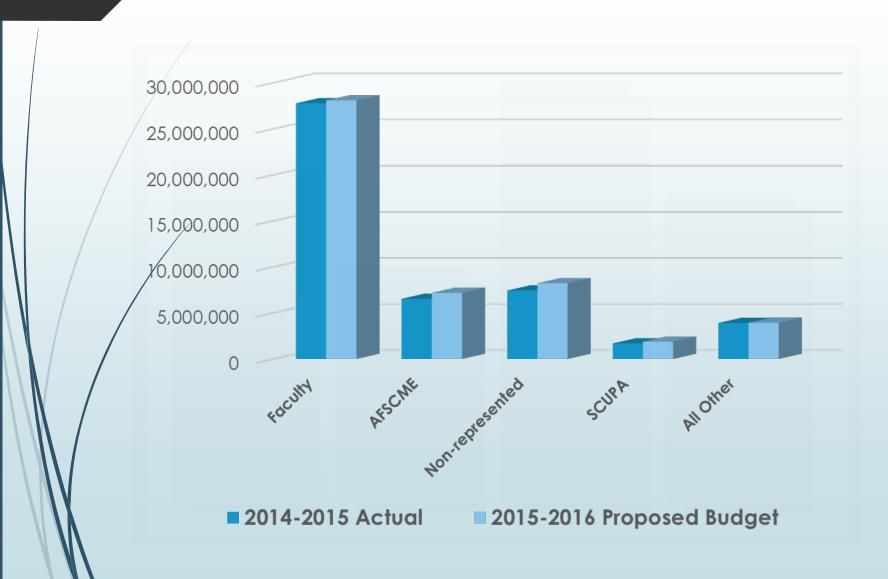


Expenditures

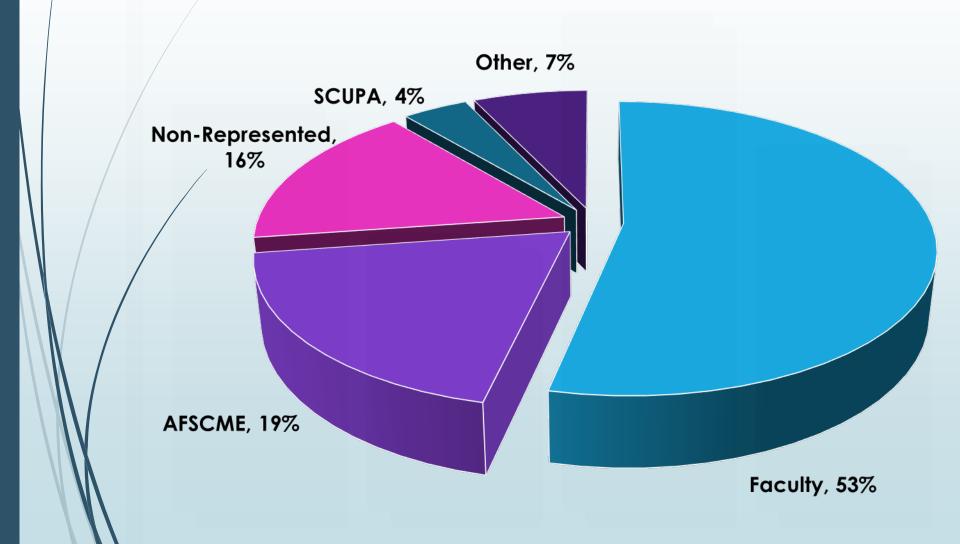
		2014-15 Actual	2015-16 Proposed Budget	Change
/		(in millions)		
	Salaries & Benefits	\$67.71	\$73.14	\$5.43
/	Non-Personnel	17.55	20.13	2.58
	Capital, Transfers & Debt Service	11.79	8.59	(3.20)
	Total Expenditures	\$97.04	\$101.86	\$4.82

Note: Totals may vary due to rounding.

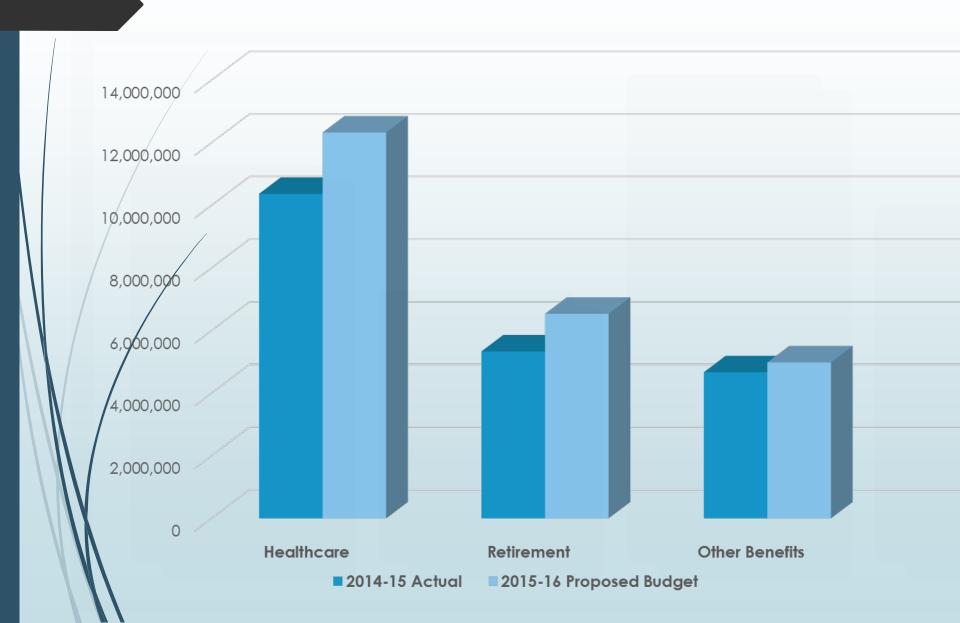
Salaries



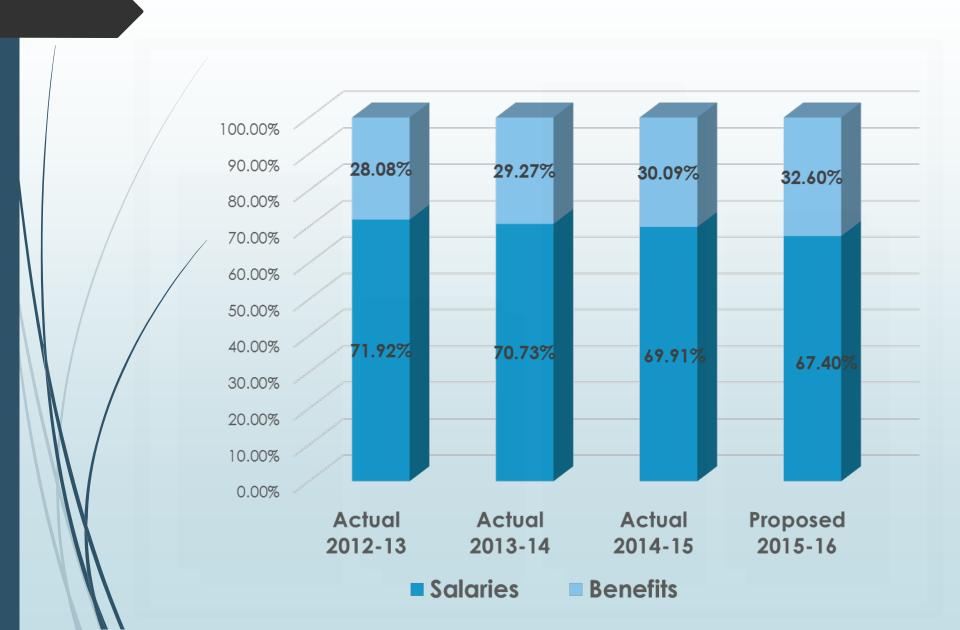
Salaries & Benefits



Employee Benefits



Compensation Analysis

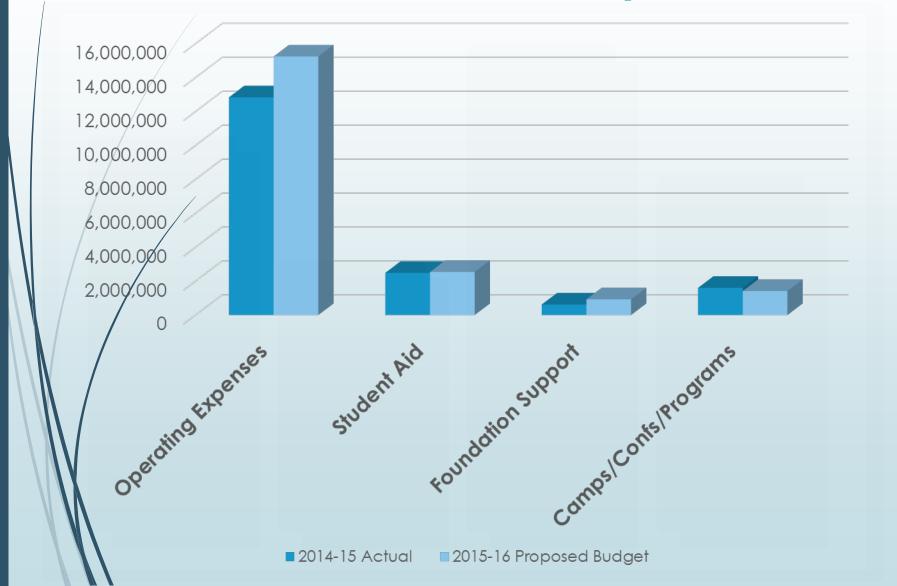


Non-Personnel Expenditures

	2014-15 Actual	2015-16 Proposed Budget	Change
	(in millions	<i>;)</i>	
Operating Expenses	\$12.84	\$15.25	\$2.41
Student Aid	2.49	2.54	0.05
Foundation Support	0.62	0.92	0.30
Camps & Conferences	1.60	1.42	(0.18)
Total Expenditures	\$17.55	\$20.13	\$2.58

Note: Totals may vary due to rounding.

Non-Personnel Expenses

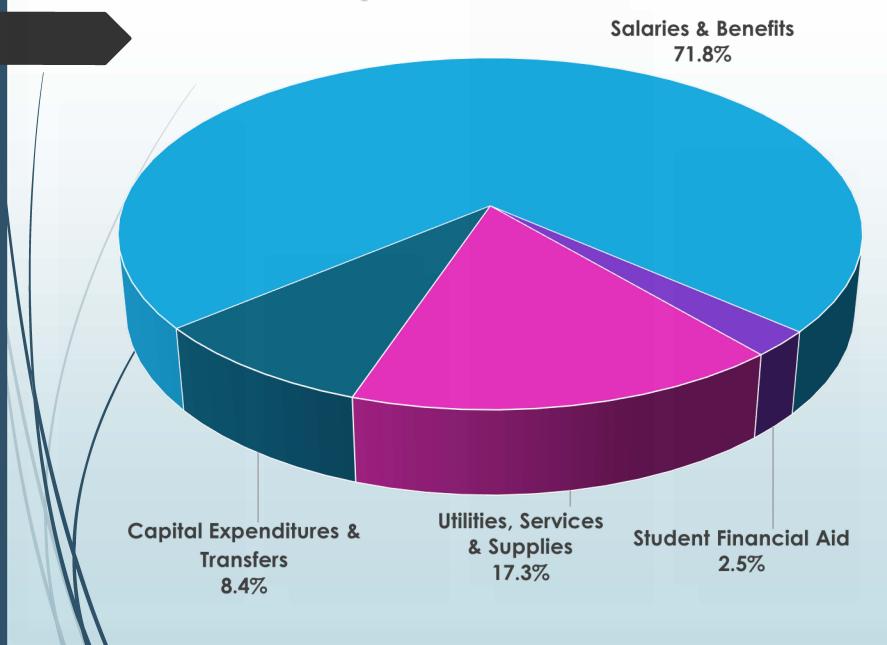


Capital, Transfers & Debt Service


		2014-15 Actual	2015-16 Proposed Budget	Change
		(in millions)		
/	Ćapital & Debt Service	\$ 4.45	\$ 4.35	\$(.10)
	Transfers	7.33	4.24	3.09
	Total	\$11.79	\$ 8.59	\$3.20

Note: Totals may vary due to rounding.

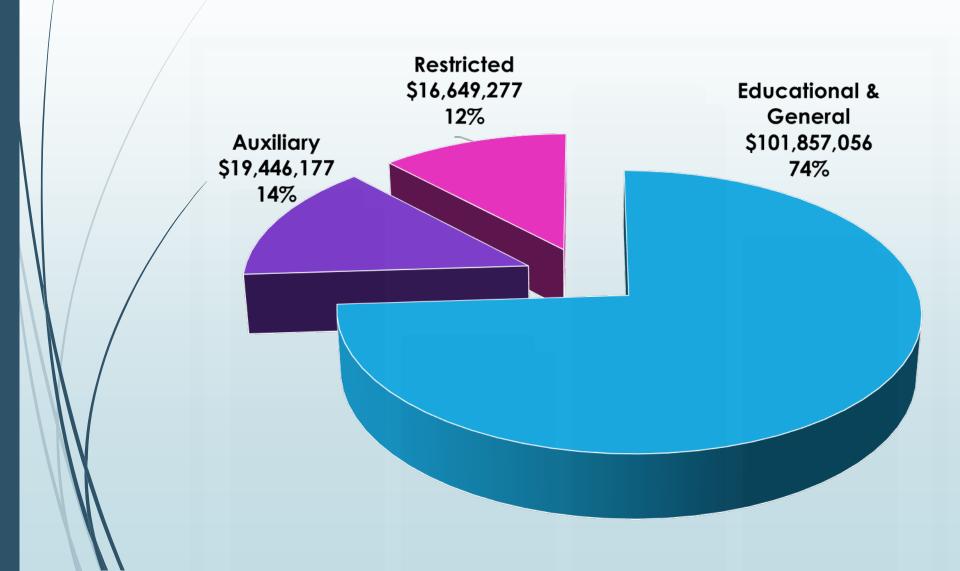
2015-16 Expenditures and Transfers



2015-2016 University Operating Budget



2015-16 University Budget




Undergraduate Full-time, In-State, Residential Student

	Fees	2014-15	2015-16
	Instructional	\$ 7,924	\$ 8,202
	General Fees	1,128	1,148
/	Student Activity Fee	324	334
/	Room	5,372	5.490
	Board	2,608	2,636
,	Total	\$17,356	\$17,810
/			
1	Annual dollar increase		\$454
\	Overall percent increase		2.6%

Looking Ahead.....

- A. Enrollment
- B. State Support
- C. Collective Bargaining Agreements
- D. Retirement Cost
- E. Facility Infrastructure



Questions?

